


# Consolidated Results for the Year Ended March 31, 2024

May 7, 2024 Ricoh Company, Ltd.



# **Forward-Looking Statements**



The plans, prospects, strategies and other statements, except for historical events mentioned in these materials are forward-looking statements with respect to future events and business results. Those statements were based on the judgment of Ricoh's Directors from available information. Results may differ materially from those projected or implied in such forward-looking statements and from historical trends. Refrain from judgments based only on these statements with respect to future events and business results. The following important factors, without limiting the generality of the foregoing, could affect future results and cause those results to differ materially from those expressed in the forward-looking statements:

- a. General economic conditions and business trends
- b. Exchange rates and fluctuations
- c. Rapid technological innovations
- d. Uncertainty as to Ricoh's ability to continue to design, develop, produce and market products and services that achieve market acceptance in intensely competitive markets

No company's name and/or organization's name used, quoted and/or referenced in this material shall be interpreted as a recommendation and/or endorsement by Ricoh.

This material is not an offer or a solicitation to make investments. Do not rely solely on these materials for your investments, decisions on which are your responsibility.

#### Note: These materials define fiscal years as:

FY2023 (or fiscal 2023) = Fiscal year ended March 31, 2024, etc.

#### Change in business category

Effective from the fiscal year ending March 31, 2024, Ricoh recategorized the PFU business and some common expenses from the Other segment into Ricoh Digital Products and Ricoh Digital Services.



# **Overview of FY2023 Results**

# **Key Points about Performance during Term**



#### Results

Businesses

- Office Services drove double-digit revenue growth
- Performed in line with forecasts presented in Q3

# RICOH Digital Products

 Revenues and earnings declined, with profitability improving in H2 on end to adjustments in MFP market inventory and production

#### **RICOH Digital Services**

- ✓ Earnings jumped 30%
- ✓ MFP sales improved significantly on market inventory levels but were below target.
- ✓ Delivered steady Office Services growth, mainly in IT services and application services, with recurring revenues up 17% YoY

#### RICOH Graphic Communications

✓ Notwithstanding restructuring and development asset depreciation, sales and profits were up owing to non-hardware growth and foreign exchange impact

#### **RICOH Industrial Solutions**

✓ Thermal business revenues and earnings declined owing to customer inventory adjustments and deteriorating conditions in European and U.S. markets

#### Shareholder Returns

- Year-end dividend will be ¥18 per share, as planned (¥36 annually)
- Decided in February to establish treasury stock repurchase of ¥30 billion, acquiring ¥7.5 billion in stocks in FY2023

# Key Indicators

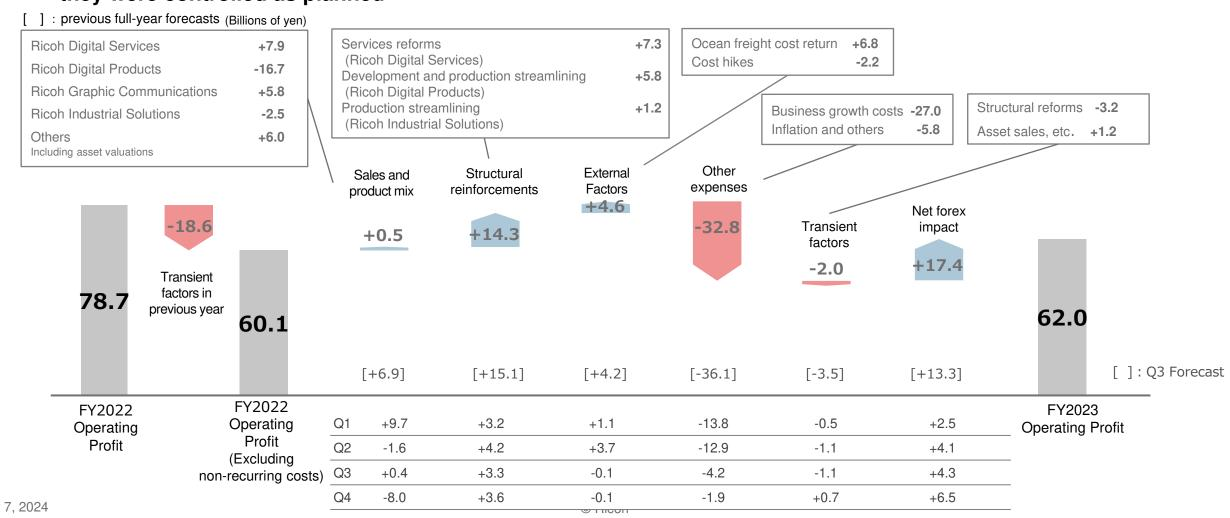


		FY2022	FY2023	Change	9
Sales	(Billions of yen)	2,134.1	2,348.9	+214.8	+10.1%
Gross profit		745.4 (34.9%)	820.0 (34.9%)	+74.6	+10.0%
Selling, gene administrativ		666.6 (31.2%)	758.0 (32.3%)	+91.3	+13.7%
Operating pr	ofit	78.7	62.0	-16.7	-21.2%
Operating ma	argin	3.7%	2.6%	-1.1pt	_
Profit attribut the parent	table to owners of	54.3	44.1	-10.1	-18.7%
EPS(Yen)		88.13	72.58	-15.55	
ROE		5.9%	4.5%	-1.4pt	
ROIC		4.9%	3.3%	-1.6pt	
Average exchange rat	Yen/US\$ tes Yen/euro	135.49 140.91	144.53 156.74	+9.04 +15.83	
R&D expend	litures	107.7	109.8	+2.1	
Capital expe	nditures	45.4	53.2	+7.8	
Depreciation		41.9	44.0	+2.0	

# **Operating Profit Comparisons**



- On sales mix front, Office Services earnings rose as anticipated, but MFP sales and Thermal products performances were below expectations
- ✓ Structural reinforcement measures and impacts of external factors were as expected.
- ✓ Other costs rose on impacts of consolidating PFU (from September 2022) and sales promotions and inflation, although they were controlled as planned



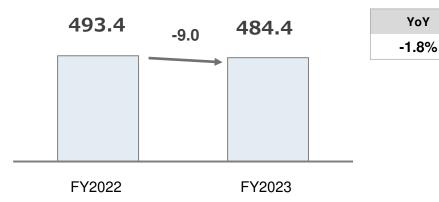
# **RICOH Digital Products**



#### Earnings increased in H2 on end to production adjustments and rise in MFP production

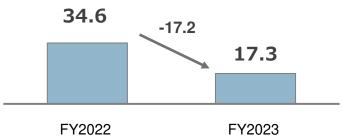


(Billions of yen)



#### **Operating profit**

(Billions of yen)



Part of PFU business portion allocated to Other was transferred to Ricoh Digital Products.
 The company accordingly retroactively applied figures for FY2022.

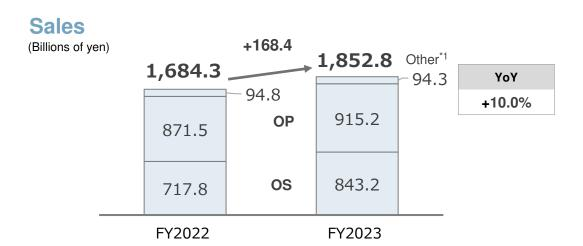
#### **Overview**

- MFP production rose in H2
- Were unable to fully recover from production adjustments and product mix changes in H1
- Structural reinforcement measures proceeded as expected
- Progressed with preparations to form joint venture with Toshiba
   Tec Corporation
  - ✓ Planning to establish ETRIA Co., LTD. on July 1, 2024
  - ✓ Took steps to smoothly integrate businesses and swiftly generate synergies
  - ✓ Anticipated benefits:
    - More efficient production and development structures
    - Common engine development
    - Lower procurement costs

# **RICOH Digital Services**



#### Revenues and earnings were up, with Office Services driving profit growth



#### Overview

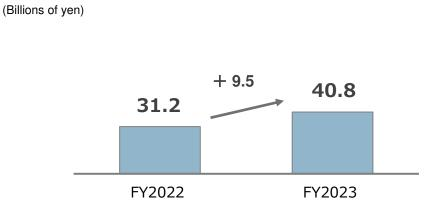
• Office Printing (Sales) Percentage increase after excluding forex impact Hardware: Unchanged from a year earlier, as revenues and unit sales were below expectations Non-hardware: Sales declined 1%, as expected

Office Services

Growth centered on IT services and application services, with Japan and Europe driving gains

Recurring revenues rose 17%, forming a revenue base

#### Operating profit



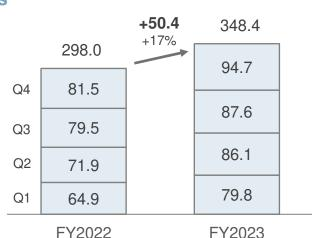
#### Change breakdown(see \*2)

Y	oY
os	+16.6
OP et	c7.1

\*1 Environmental business. Industrial Services, etc. \*2 Estimated value based on internally managed earnings

#### **Recurring Sales**

(Billions of yen)



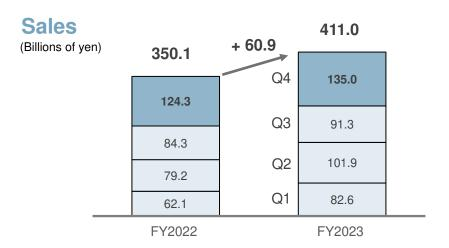
February 6, 2024 © Ricoh

<sup>\*</sup>Part of PFU business portion allocated to Others was transferred to Ricoh Digital Services. Part of business allocated to Office Printing was transferred to Office Services and the figures retroactively to FY2022

# RICOH Digital Services Office Services Overview: Japan



#### Growth continued, with Scrum series leading the way



YoY +17.4%

#### Sales by Category (Billions of yen)

(excluding forex impact)

F١	/2023	Sales	YoY
Of	fice services business	411.0	+17%
	IT infrastructure (hardware and software)	184.6	+20%
	IT services (including maintenance and outsourcing)	103.9	+24%
	Application services (business-specific apps and in-house apps)	98.4	+11%
	Communication services	19.6	+4%
	Business Process Services	4.3	-6%

- Scrum Packages (targeting small and medium-sized enterprises)
  - ✓ Benefited from customers that were yet to comply with implementation of the Electronic Bookkeeping Act and invoice system
  - ✓ Continued to do well owing to ongoing security-related needs and legal reforms such as for welfare and nursing care.
- Scrum Assets (targeting mid-sized companies)
  - ✓ Demand was robust for PC installation support, postinstallation maintenance and operation services and securityrelated services
- RICOH kintone plus
  - ✓ Number of kintone-certified people jumped 1.5-fold in one year on sales training efforts
  - ✓ Number of contracts expanded steadily

#### **Scrum series performance**

(Billions of yen)

Total	142.4	133%
Scrum Assets	83.0	144%
Scrum Packages	59.4	120%
Sales	FY23	YoY

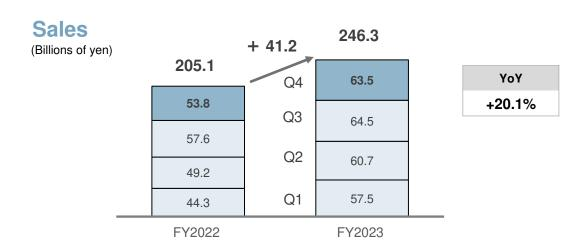
Unit	FY23	YoY
Scrum Packages	86,769	106%

## RICOH Digital Services Office Services Overview: Europe



#### Notwithstanding somewhat lackluster economic conditions, growth continued, primarily at acquired companies

© Ricoh



#### Sales by Category (Billions of yen)

(excluding forex impact)

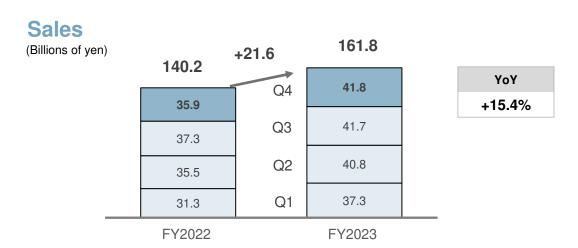
	(OXOIGGII I)	g forox impact)
FY2023	Sales	YoY
Office services business	246.3	+8%
IT infrastructure (hardware and software)	91.1	+11%
IT services (including maintenance and outsourcing)	65.8	+10%
Application service (business-specific apps and in-house apps)	32.9	+12%
Communication services	31.4	+3%
Business Process Services	25.0	-5%

- Weak economy prompted entities in some regions to refrain from investments in PCs and other equipment, although demand was strong for digitalization and business process automation
- Experienced double-digit growth in IT services and application services
- Progressed in creating synergies among acquired companies and between those entities and existing sales companies
  - ✓ Sales of acquired companies jumped 34%
  - ✓ Secured Communication Services deals through collaboration between PureAV\* of United Kingdom and Cenero of United States, a fruit of cross-border synergies in the Ricoh Group
- Acquired Natif.ai of Germany in April 2024
  - Provides AI-based advanced image recognition and handwriting optical character recognition technology
  - Offers automatic data extraction from diverse documents, including handwritten materials
  - ✓ Strengthening proposal capabilities in process automation area by combining offerings with DocuWare and other operations

## RICOH Digital Services Office Services Overview: Americas



#### Continued to grow on communication services expansion and business process services earnings gain



#### Sales by Category (Billions of yen)

(excluding forex impact)

	(excluding	j iorex impaci)
FY2023	Sales	YoY
Office services business	161.8	+8%
IT infrastructure (hardware and software)	8.1	+9%
IT services (including maintenance and outsourcing)	15.2	-7%
Application services (business-specific apps and in-house apps)	22.4	+8%
Communication services	16.6	+85%
Business Process Services	99.3	+4%

- Cenero delivered steady growth
  - ✓ Secured large deals by cross-selling to existing customers in Americas and expanded pipeline
  - ✓ Increased managed audiovisual services contracts, helping boost recurring revenues
- Sales growth in key sectors (healthcare, finance, retail, insurance, and manufacturing)
- In Business Process Services, bolstered services offerings and continued to improve profitability
  - ✓ Digitalized processes to streamline operations and control pricing
  - ✓ Divested eDiscovery business
- RICOH Kintone plus

© Ricoh

 Complemented inside sales by expanding sales channels on demand from highly interested dealers

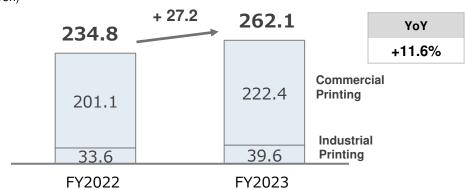
# **RICOH Graphic Communications**



#### Increased revenues and earnings, generating growth in commercial and industrial printing

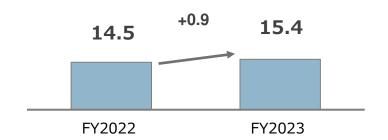
#### Sales

(Billions of yen)



#### **Operating profit**

(Billions of yen)



#### **Overview**

#### **Commercial Printing**

- · Hardware:
  - ✓ Although Q4 sales were lower than a year earlier, when backlogs were resolved, new product rollouts went well
- Non-hardware:
  - ✓ Benefited from accumulated recurring revenues for high-end models (with high print volumes) from previous fiscal year

#### **Commercial Printing Sales YoY**

(Excluding forex impact)

11

	FY2022				FY2023			
	Q1	Q2	Q3	Q4	Q1	Q2	Q3	Q4
Hardware	114%	121%	129%	137%	105%	110%	99%	97%
Non- hardware	110%	108%	102%	105%	104%	101%	104%	105%

#### By region (hardware + non-hardware)

Japan	103%	105%	95%	111%	88%	95%	101%	92%
Americas	112%	112%	119%	122%	106%	109%	101%	100%
EMEA	116%	112%	104%	120%	102%	99%	104%	98%

#### **Industrial Printing**

- Inkjet heads:
  - ✓ Increased revenues by more than 20% on particularly strong demand growth in China

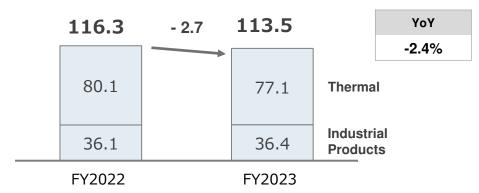
# **RICOH Industrial Solutions**



# Thermal business revenues and earnings dropped on customer inventory adjustments and weaker market conditions in Europe and United States

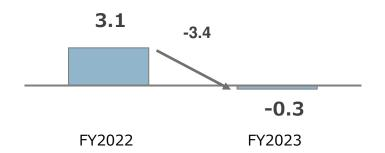
#### Sales

(Billions of yen)



#### **Operating profit**

(Billions of yen)



#### **Overview**

#### Thermal

- ✓ Revenues decreased owing to inventory adjustments and sluggish demand in Europe and United States
- Experienced delayed outcomes from efforts to expand sales, including by developing new sales channels
- Kept reducing costs and controlled pricing by streamlining purchasing and production
- Deployed new business models, providing total solutions through finished products, label-free thermal printing products and others
  - Established joint venture with Nakamoto Pack to plan, develop, and sell functional packaging materials and deploy packaging solutions

#### **Industrial Products**

- ✓ Optical business sales declined amid impact of economic slowdown in China on projector-related products.
- ✓ Planning to complete optical business transfer in first half of FY2024

# Other



13

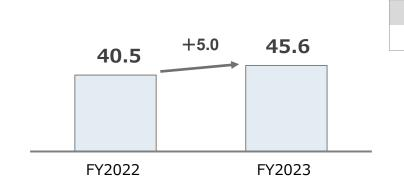
#### Exceeded revised forecasts through such efforts as controlling costs in new business areas

YoY

+12.4%



(Billions of yen)



# Overview

#### **Smart Vision**

- Popular 360-degree camera models sold well, but high-end models fared poorly
- ✓ Focused on solutions to streamline business workflows and bolstered alliances

#### Drug discovery support

✓ Sales grew on favorable demand for research-stage contract manufacturing services

#### Inkjet-printed batteries

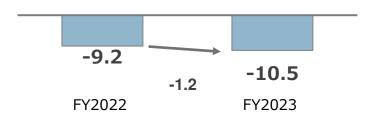
 Cultivating partners for battery materials printing and manufacturing business employing jetting technology

#### Cameras

✓ Again performed well, with earnings trending up

#### **Operating profit**

(Billions of yen)



<sup>•</sup>Part of PFU business portion allocated to Other was transferred to Ricoh Digital Products and Ricoh Digital Services.

## **Statement of Financial Position**



- Total assets basically unchanged from a year earlier after excluding foreign exchange impact
- Inventories declined around ¥30 billion from close of previous fiscal year after excluding foreign exchange impact, reflecting inventory optimizations

Assets (Billions of yen)	As of March 31, 2024	Change from Mar 31, 2023	_	Liabilities and Equity (Billions of yen)	As of March31, 2024	Change from Mar 31, 2023	
Current Assets	1,203.3	+28.0	-	Current Liabilities	879.2	+50.1	-
Cash & time deposits	177.3	-44.7		Bonds and borrowings	152.5	-5.2	
Trade and other receivables	538.0	+61.6		Trade and other payables	305.2	-7.1	
				Lease liabilities	22.5	-3.6	
Other financial assets	106.9	+13.0	Inventory optimizations	Other current liabilities	398.8	+66.1	Including liabilities of businesses slated for
Inventories	300.5	-13.7	progressed	Non-current Liabilities	341.7	-20.9	divestment
Other current assets	80.3	+11.8	Including assets of	Bonds and borrowings	196.9	-8.1	
			businesses slated for divestment	Lease liabilities	47.9	+9.8	
Non-current assets	1,082.8	+108.2	- divestinent	Accrued pension & retirement benefits	37.2	-3.7	
Property, plant and equipment	203.5	+7.0		Other non-current liabilities	59.5	-18.8	
Right-of-use assets	62.7	+5.7		Total Liabilities	1,221.0	+29.1	-
Goodwill and intangible assets	412.4	+46.0	Strategic investments ( Including ICT	Total equity attributable to owners of the parent	1,038.7	+107.1	
Other financial assets	169.6	+34.4	investment in Europe,)	Noncontrolling Interest	26.4	-0.1	
Other non-current assets	234.4	+14.9		Total Equity	1,065.1	+107.0	
Total Assets	2,286.1	+136.2	-	Total Liabilities and Equity	2,286.1	+136.2	_
Exchange rate as of Mar 31, 2024: (change from Mar 31, 2023, rate)		¥ 151.41 (+17.88) ¥ 163.24 (+17.52)		Total Debt*	349.5	-13.3	-
				*Total fau banda and bannaninan			

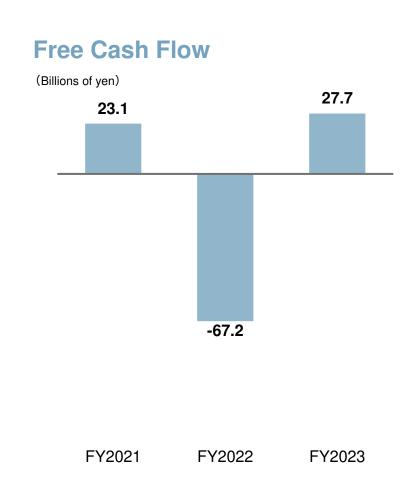
May 7, 2024 \*Total for bonds and borrowings

# **Statement of Cash Flows**



#### Free cash flow rose on inventory optimization and other working capital improvements and fewer business acquisitions

(Billions of yen)	FY2022	FY2023
Profit	55.6	44.2
Depreciation and amortization	97.4	109.0
Other operating activities	-86.4	-27.6
Net cash provided by (used in) operating activities	66.7	125.6
Plant and equipment	-31.1	-50.5
Purchase of business, net of cash acquired	-58.4	-14.2
Other investing activities	-44.3	-33.0
Net cash provided by (used in) investing activities	-133.9	-97.8
Net increase of debt and bonds	116.4	-21.4
Dividends paid	-18.6	-21.3
Payments for purchase of treasury stock	-30.0	-7.5
Other financing activities	-32.3	-32.6
Net cash provided by (used in) financing activities	35.4	-82.9
Effect of exchange rate changes on cash and cash equivalents	8.6	13.8
Net increase (decrease) in cash and cash equivalents	-23.1	-41.2
Cash and cash equivalents at end of period	210.8	169.6
Free cash flow*	-67.2	27.7



<sup>\*</sup>Free cash flow: net cash used in operating activities plus net cash used in investing activities



# **Fiscal 2024 Outlook**

# **Key Points of FY2024 Full-Term Forecasts**



#### Results

- Projecting sales to increase to ¥2,500 billion and operating profit to rise to ¥70 billion
- Performance drivers to be MFP business recovery on rebuilding production and sales collaboration and ongoing Office Services growth
- In FY2024, will prioritize earnings structure reforms through Enterprise Value Improvement Project
- Except for some measures, will provide timely disclosure of costs and benefits based on institutional decisions

# Key changes

- RICOH Digital Services: Revenues and earnings to rise
  - Office Services: Will prioritize recurring revenues, bolstering regional strategies and expanding software sales
  - Office Printing: MFP sales should be comparable with those of FY2023
- RICOH Digital Products: Revenues and earnings to increase
  - Stabilizing earnings through production and sales collaborations in response to demand fluctuations, focusing on launching ETRIA and taking steps to materialize synergies
- RICOH Graphic Communications: Higher revenues and earnings
  - Sales growth to continue from business expansion by leveraging new products and efforts to cultivate customers, offsetting higher development asset depreciation charges
- RICOH Industrial Solutions: Increasing revenues and earnings
  - Benefit from better market conditions and from steps taken to address downturn in previous fiscal year

# Capital policies

- While undertaking ongoing structural reforms, improve capital returns over medium through long terms through measures from Enterprise Value Improvement Project that started in FY2023
- Maintain 50% total return ratio target
- Pay ¥38 in cash dividends per share in FY2024 (up ¥2) and strive to flexibly deliver additional returns

# Key Indicator Outlooks for FY2024 (Billions of yen)



	FY2023	FY2024 Forecast	YoY	
Sales	2,348.9	2,500.0	+151.0	+6.4%
Gross profit	820.0 (34.9%)	900.0 (36.0%)	+79.9	+9.7%
Selling, general and administrative expenses	758.0 (32.3%)	830.0 (33.2%)	+71.9	+9.5%
Operating profit	62.0	70.0	+7.9	+12.9%
Operating margin	2.6%	2.8%	+0.2pt	-
Profit attributable to owners of the parent	44.1	48.0	+3.8	+8.7%
EPS (Yen)	72.58	81.42	+8.84	
ROE	4.5%	4.6%	+0.1pt	
ROIC	3.3%	3.7%	+0.4pt	
Average exchange Yen/US\$ rates Yen/euro	144.53 156.74	145.00 155.00	+0.47 -1.74	
R&D expenditures	109.8	95.0	-14.8	
Capital expenditures	53.2	50.0	-3.2	
Depreciation	44.0	46.0	+1.9	

# **FY2024 Outlook Operating Profit Comparisons**



- ✓ Boost earnings by continuing to expand Office Services, rebuild MFP production and sales collaboration, and increase sales of new RICOH Graphic Communications products
- ✓ Endeavor to lift operating profit to around ¥80 billion through Enterprise Value Improvement Project

#### YoY changes (Billions of yen) Ricoh Digital Products +6.5 Ricoh Digital Services +15.0 Ricoh Graphic Communications +1.0 Ricoh Digital Products +8.5 Ricoh Graphic Communications +7.0 Structural Expenses Sales and reinforcements +5.5 Ricoh Industrial Solutions -21.0 product mix +7.5 Others -5.0 +31.0 Project Key indicators Forex costs -1.5 -10.0 Office Printing sales: Hardware:100% Non-hardware down 1% +20(from FY2023 levels) Scrum Series sales: Packages ¥73.0 billion and Assets ¥93.0 billion 80.0 Reference: Foreign exchange rate sensitivity\* 70.0 64.0 62.0 (Billions of yen) Sales Operating profit US\$ 4.4 0.1

One-time FY2023 factors in (excluding previous fiscal year transient factors)

FY2024 FY2
Forecast (For (excluding project costs)

FY2024 (Forecast) 0.9

3.9

\*Annual impact per ¥1 change in exchange rates

Euro

# **Segment Sales and Operating Profit**



(Billions of yen)		FY2023 Results
Ricoh Digital Services	Sales	1,852.8
	Operating profit	40.8
Ricoh Digital Products	Sales	484.4
	Operating profit	17.3
Ricoh Graphic	Sales	262.1
Communications	Operating profit	15.4
Ricoh Industrial	Sales	113.5
Solutions	Operating profit	-0.3
Other (Camera, New business)	Sales	45.6
(Carriera, New Business)	Operating profit	-10.5
Eliminations and corporate	Sales	-409.6
	Operating profit	-0.8
Total	Sales	2,348.9
	Operating profit	62.0

FY2024 Forecast	change
1,947.0	+94.1
44.0	+3.1
558.0	+73.5
29.0	+11.6
284.0	+21.8
17.0	+1.5
123.0	+9.4
6.5	+6.8
36.0	-9.6
-8.5	+2.0
-448.0	-38.3
-18.0	-17.1
2,500.0	+151.0
70.0	+7.9

## **Shareholder Returns**



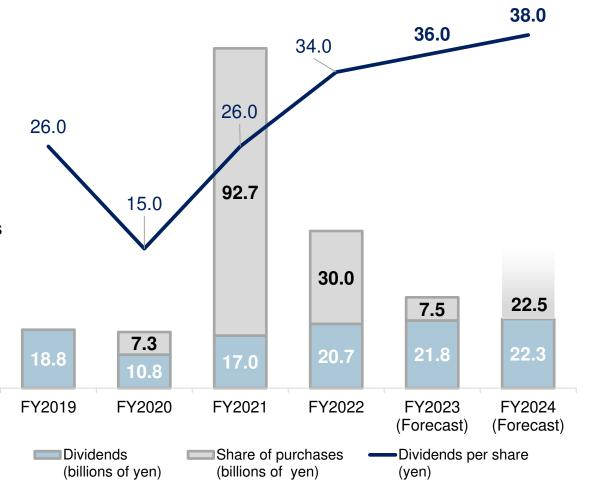
- Maintain 50% total return target
- Lift earnings per share by boosting dividends and repurchasing shares

#### Dividends per share

- ✓ Boost to ¥36 per share for FY2023 (¥18 interim and ¥18 year-end)
- ✓ Boost to **¥38 per share in FY2024** (¥19 interim and ¥19 year-end)

#### Treasury Stock

- ✓ On February 6, 2024, established a treasury stock repurchase facility of ¥30 billion, acquiring ¥7.5 billion in stocks in FY2023
- Keep reviewing cash flow allocations and flexibly execute capital policies in line with operating climate and based on business environment and progress with strategic investments
  - ✓ Gradually increase foreign currency translation account to reach targeted optimal capital structure of around ¥1 trillion (¥900 billion after excluding foreign currency translation adjustments)
  - ✓ Growth investment policy unchanged





# **Appendix**

# **Key Performance Indicators for Major Measures**



(Billions of yen)

						(Billions of yen)
		KPI	FY21	FY22	FY	/23
		Kii	results	results	forecast	results
	Hardware sales YoY (excluding forex impact)	Sales	96%	111%	107%	100%
RDS (OP)	Non-gardware sales YoY (excluding forex impact)	Sales	104%	101%	99%	99%
	Service reforms	Expenses	13.0	10.1	7.4	7.3
	Scrum packages	Sales	48.4	49.4	61.1	59.4
RDS (OS)	Scrum assets	Sales	31.3	57.7	67.9	83.0
	Recurring business	Sales	-	298.0	FY25 target 380.0 (CAGR 8%)	348.4 +17%(YoY)
RDP	Development and production streamlining	Expenses	12.2	5.8	7.1	5.8
RIS	Production streamlining	Expenses	13.0	10.1	0.6	1.2

# **Segment Overview**



<b>Business Segments</b>	Key Businesses and Functions	Core Products and Services				
Ricoh Digital Services	Office Services	IT infrastructure (including hardware), IT services, application services, communication services (including hardware), and Business Process Services				
	Office Printing (Sales)	Hardware: MFPs, printers Non-hardware: Consumables, services, and support				
	Other	Businesses running independently in regions (Including environmental energy and Ricoh Service Advantage)				
Ricoh Digital Products	Office Printing (Development and manufacturing)	Hardware: MFPs, printers, and communication devices Non-hardware: Consumables Other: Scanners and electrical units  In-house sales to Ricoh Digital Services and original equipment manufacturing				
Ricoh Graphic	Commercial Printing	Hardware: Production printers  Non-hardware: Consumables, services, and support				
Communication	Industrial Printing	Hardware: Inkjet heads and industrial printers  Non-hardware: Consumables, services, and support				
Ricoh Industrial	Thermal	Thermal paper, thermal transfer ribbons, and label-less thermal				
Solutions	Industrial Products	Industrial optical components, precision instrument components, and industrial equipment				

# **Becoming a Digital Services Company**



**Digital Services** Sales Ratio

Frontlines digitalization Office digital services

**FY22** 44%

**FY23** 48% **FY24 forecast** 51% 42%

FY2025 sales

60%+

Largely through Office Services and overall growth

50%

- Materialized business selection and concentration.
- Evolved collaboration with other companies (including through joint venture with Toshiba Tec)
- · Reviewed production structure
- Pursued operational excellence
- Reevaluated assets
- Optimized development and headquarters expenses

In Office Printing, after services decline and external factors

- Reinforced and reformed business structure, and overhauled enterprise resource planning
- · Deployed production measures

Bolstered investments in people

Procured parts flexibly

Acquired IT services firm

developer

- Expanded collaborations with other companies and original equipment manufacturing
- Controlled pricing

thermal technology

Acquired IT

services firm

integrator

Acquired systems

Acquired software

Provide digital transformation support for print sites

- Engage in initiatives to implement inkiet technology
- Undertake digital projects for thermal technology
- Leverage robust direct sales and services reach with customers

Office digital services

**Frontlines** 

digitalization

- Head office leading core development to support regional strategies
- Generally deploy acquired IT services and audiovisual technologies
- Expand managed services
- Expand in-house software assets and earnings

Acquired software Further reinforce digital training

Uphold discontinuous growth and strategic investments and establish corporate venture capital unit

Started deploying thermal collaboration strategy

 Launched Ricoh Business Booster Deployed strategic Commercial

 Accelerated strategic model Printing models expansions

Commercialized labelless Cumulative Scrum package sales reached 200,000 units

Strengthened and accelerated Scrum Assets and narrowed industry focuses Scrum series: Focused away from unit sales

Acquired PFU

services firm

 Launched RICOH kintone plus Acquired IT

Acquired software Acquired

developer(AI) CS firm

developer

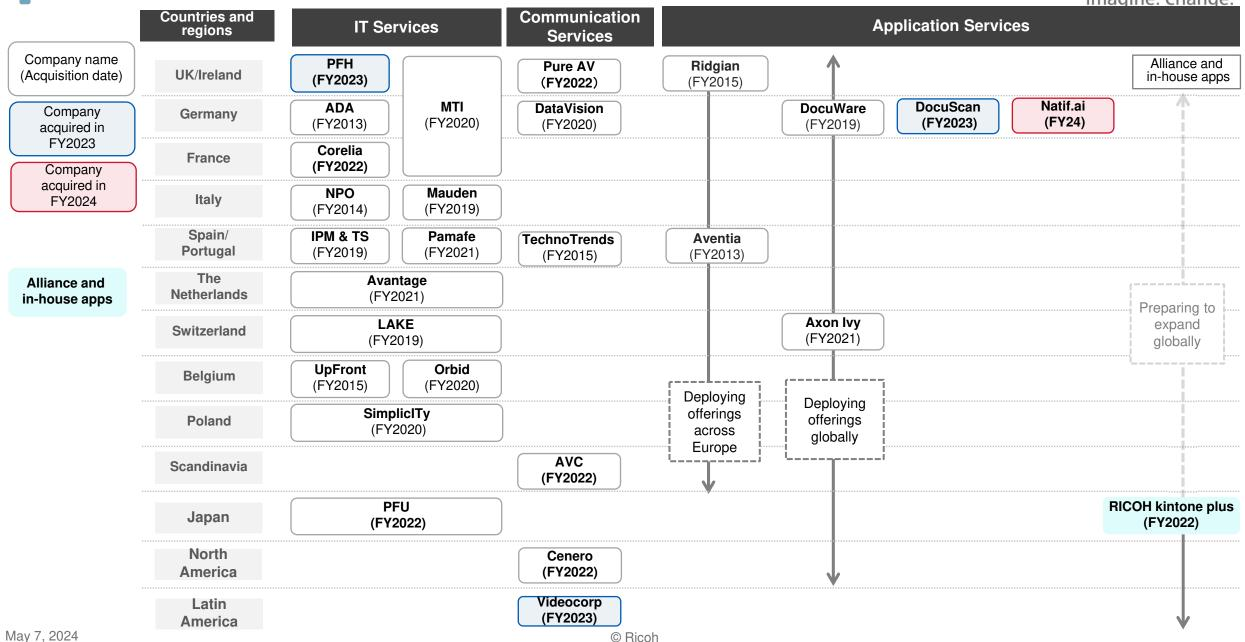
🐴 Acquired software 🚛 Acquired audiovisual 🌓 Acquired IT systems integrator services firm

**FY21 FY22 FY23** FY25

May 7, 2024 © Ricoh

# Organizational expansion progress





# **Ricoh Digital Services Data**



#### **Office Printing**

#### Sales compared with same period in the previous year

(Excluding forex impact)

	FY2022			FY23					
	Q1	Q2	Q3	Q4	Q1	Q2	Q3	Q4	Total
Hardware	96%	106%	117%	124%	110%	105%	99%	90%	100%
Non- hardware	101%	103%	100%	100%	99%	97%	100%	99%	99%

#### By region (hardware + non-hardware)

(Excluding forex impact)

		FY2	022		FY23				
	Q1	Q2	Q3	Q4	Q1	Q2	Q3	Q4	total
Japan	98%	107%	100%	108%	100%	99%	101%	103%	101%
Americas	119%	133%	113%	110%	103%	103%	99%	90%	98%
EMEA	107%	105%	106%	110%	105%	100%	98%	94%	99%

#### **Office Services**

(Excluding forex impact)

6		FY2022			FY23						
3	ales (billions of yen)	Q1	Q2	Q3	Q4	Q1	Q2	Q3	Q4	Total	YoY
C	ffice services business	142.6	169.4	185.8	219.9	182.9	209.7	204.0	246.4	843.2	+12%
	IT infrastructure	45.7	54.3	62.9	81.2	61.5	71.4	67.6	91.4	292.0	+15%
	IT services	30.2	37.2	42.1	47.5	41.0	47.9	46.4	53.8	189.3	+15%
	Application services	28.9	32.9	32.7	44.0	34.3	40.3	37.4	47.1	159.3	+11%
	Communication services	9.4	14.6	17.1	16.8	15.4	17.6	18.8	20.0	71.9	+16%
	Business process services	28.2	30.2	30.8	30.3	30.5	32.4	33.5	34.0	130.6	+2%

#### Major business activities in each segment

**IT Infrastructure:** Selling hardware and software for building IT environments and providing security services. Mainly purchases

**IT Services:** Installing, constructing, operating, and maintaining IT environment and security services

**Application services:** Installing, constructing, operating, and maintaining inhouse and purchased application software

In-house software includes DocuWare, RICOH kintone plus, and document solutions products

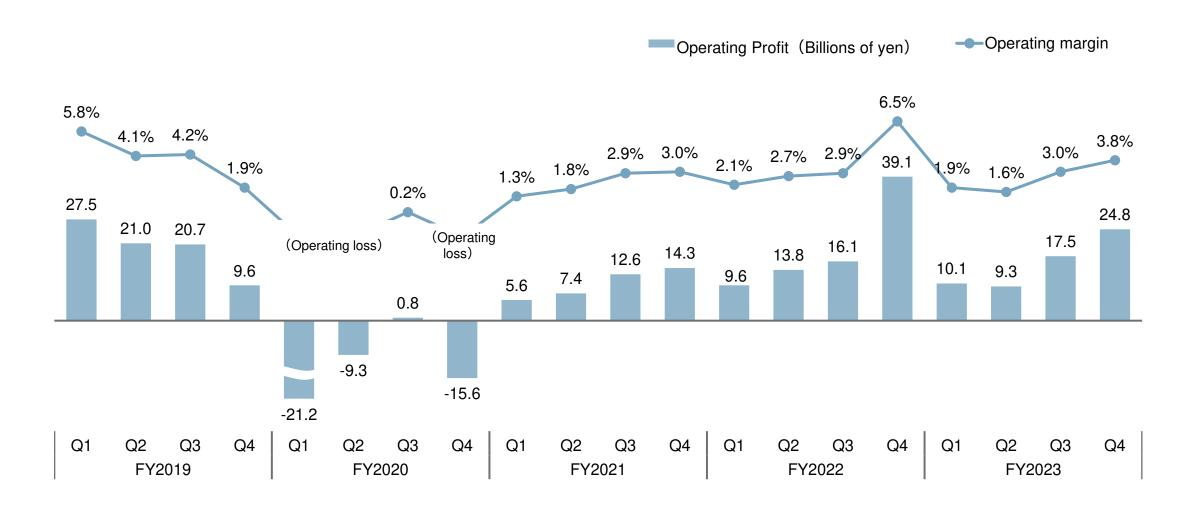
**Communication services:** Installing, constructing, operating, and maintaining communication environments, including managed services and selling in-house edge devices

**Business Process Services:** Commissioned business for customer output centers and new services tapping customer base

# **Quarterly Operating Profit**



28

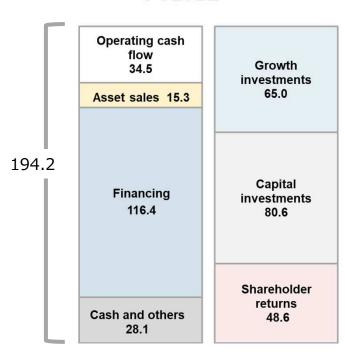


### **Cash Flow Allocations**

Note: On cash outflow basis, in billions of yen

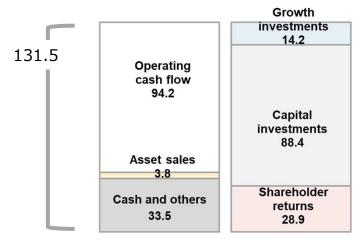


#### FY2022



- ✓ Operating cash flow declined owing to higher inventories and other factors
- ✓ Procured funding for PFU and other growth investments
- ✓ Used cash and time deposits and asset sales to repurchase ¥30 billion in shares

#### **FY2023**



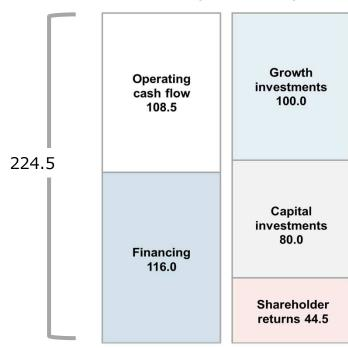
#### **Forecasts**

- ✓ Improve operating cash flow by optimizing higher inventories
- ✓ Allocate cash and time deposits and financing to growth investments at previous year's levels

#### Results

- ✓ Improved operating cash flows and optimized cash and time deposits by optimizing inventories
- ✓ Assessed and postponed some growth investments
- ✓ Repurchased ¥7.5 billion in shares with internal funds

#### FY2024(Forecast)



- Expecting operating cash flow to increase from completing production adjustments and boosting earnings
- ✓ Investing for growth and repurchasing ¥22.5 billion in shares
- ✓ Continuing to optimize cash and time deposits and employ financing

#### FY2025 forecasts

- ✓ Improve operating cash flows by driving growth
- ✓ Employ financing for growth investments in Office Services domain
- ✓ Explore increasing shareholder returns as needed

# **Key Office Services External and Partner Recognition**



2023	
June	Ricoh Japan wins sales, integration, and two area awards from CYBOZU AWARD 2023
	Ricoh Japan wins Microsoft Japan Partner of the Year 2023 award
September	Ricoh named a leader in IDC MarketScape's Worldwide Print Transformation 2023 Vendor Assessment Report, which notes Ricoh's evolution from a document-centric organization to a data-centric company
	Report from Independent research firm Verdantix positions Ricoh as Specialist in 2023 Green Quadrant for Workplace Systems Integrators
November	J.D. Power Server Maintenance Services Customer Satisfaction Survey places Ricoh Japan first for ninth consecutive year

Ricoh Japan is APJC Geo Awards SMB Partner of the Year and Area Partner of the Year (for Hokkaido and Tohoku areas) winner at Cisco Partner Summit 2023 and Cisco Partner Conference Japan 2023

American publication Systems Contractor News ranks Ricoh third worldwide on its SCN Top Systems Integrators list for commercial audiovisual systems

Cisco recognizes Ricoh as Asia Pacific SMB Managed Service Partner of the Year

Included in Gartner Magic Quadrant for Outsourced Digital Workplace Services for fourth straight year

#### 2024

March

integrations

2022

January Influential analyst reports from Forrester, Gartner, and Quadrant Knowledge Solutions recognize Axon Ivy for its business process automation strengths Ricoh USA Achieves Top Marks in Managed IT Services Partner Study, Earns BLI Pacesetter Award from Keypoint Intelligence

# **ESG Action**



31

2	0	2	3
_	v	_	v

20	023	
	April	Revises Ricoh Way corporate philosophy, defining Fulfillment through Work as new Mission and Vision
		Revises Ricoh Group materiality (key social issues) and formulates and discloses ESG targets for the 21st Mid-Term Management Strategy
		Revises and announces Ricoh Group Supplier and Partner Code of Conduct
	June	Concludes Positive Impact Finance Ioan agreement with Sumitomo Mitsui Trust Bank, Limited, for second consecutive year
		Concludes Mizuho Eco Finance Ioan agreement with Mizuho Bank, Ltd.
	July	Formulates Scope 3 scenario to further reduce greenhouse gas emissions and visualize and reduce of global greenhouse emissions in Category 4: Upstream transportation and distribution
		Ricoh Japan publishes Sustainability Report 2023 and SDGs Communication Book 2023
S	September	Formulates Technology Ethics Charter to mitigate ethical risks inherent in commercializing and operating digital services
	October	Endorses Japan's Stewardship Code for corporate pension plans
		Publishes Ricoh Group Integrated Report 2023, Ricoh Group TCFD Report 2023, Ricoh Group Circular Economy Report 2023, and Ricoh Group ESG Data Book 2023
	December	Ricoh launches its first renewable energy self-consignment, enhancing renewable energy implementation with an emphasis on additionality
		Participates in Ministry of Economy, Trade and Industry's Industry-Government-Academia Partnership for a Circular Economy
20	024	
	March	Reviews decarbonization targets and accelerated climate change response by establishing 2040 targets: Seeking to virtually eliminate Scope 1 and 2

Reviews decarbonization targets and accelerated climate change response by establishing 2040 targets: Seeking to virtually eliminate Scope 1 and 2 greenhouse gas emissions and use 100% renewable energy 10 years ahead of schedule; will further reinforce Scope 3 reduction measures 100%

# Major ESG Awards and Recognition



			3
2023		2024	
April	Selected for Excellent TCFD Disclosure by GPIF's external asset managers	January	Named a Leader in IDC MarketScape for Worldwide Sustainability Programs and Services
June	Selected for Asia-Pacific Climate Leaders list for second straight year		Selected as one of the 2024 Global 100 Most Sustainable Corporations
lists	Chosen for inclusion in six major ESG indices for domestic equities that GPIF		·
July	has adopted and included in FTSE4Good Index for 20th consecutive year	February	Recognized with double A score for climate action and water security leadership in CDP A List
August	Ricoh USA earns 2023 Great Place To Work certification		A3 Full-Color MFP Packaging wins Electronics category prize in World Packaging Organization's Worldstar Award 2024
September	TIME magazine names Ricoh as one of World's Best Companies of 2023 (ranking lists 750 top-performing companies across globe in terms of		Selected as member of S&P Global's Sustainability Yearbook 2024, with scor
	environmental, social, and governance dimensions)		within top 1% of industry
	Ricoh Canada achieves Bronze level Progressive Aboriginal Relations certification from Canadian Council for Aboriginal Business		Ranks among top 50 companies in Carbon Clean200™ list of 200 publicly traded companies in the world leading the way to future of clean energy
	Ricoh receives Healthy Workplace Gold Certification from Excellence Canada	March	Receives Minister of Economy, Trade and Industry Prize at 32nd Global Environment Awards
			Ministry of the Environment certifies Green space at Eco Business
October	Japan's Ministry of Environment certifies Ricoh Ena Forest in Gifu Prefecture as Other Effective area-based Conservation Measure site		Development Center for Other Effective Area-based Conservation Measures
	RICOH IM C6010 Series A3 Full Color MFP wins Encouragement and		Listed as one of Clarivate Top 100 Global Innovators 2024
	Collaboration awards in Resources Recirculation Technologies and Systems Awards		Two Ricoh Group companies earn recognition in 2024 Certified Health & Productivity Management Outstanding Organizations Recognition Program,
November	Ricoh China receives 2023 Huangpu District ESG Innovation Practice Award,		also known as White 500
November	winning recognition as a Green Pioneer		Receives MSCI ESG's top AAA rating
	Receives five-star rating in Fifth Nikkei SDGs Management Survey of Nikkei Inc.		Receives Award for Excellence in 3rd NIKKEI Integrated Reporting Award program
December	Included in Dow Jones Sustainability World Index for fourth consecutive year		Wins ENERGY STAR® Partner of the Year Sustained Excellence Award from Environmental Protection Agency for ninth consecutive year
		April	Awarded Gold rating in EcoVadis sustainability assessment

# RICOH imagine. change.